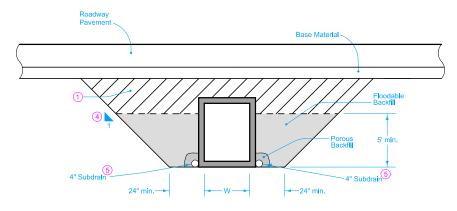
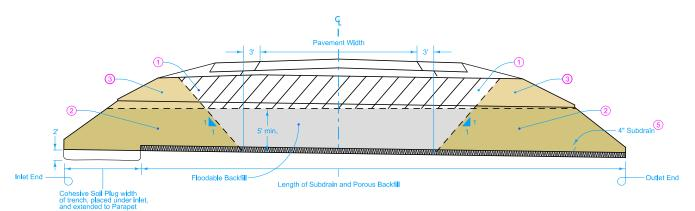
DESIGNER INFO



RCB INSTALLATION




TYPICAL SECTION - COHESIVE SOIL PLUG

- Excavated material meeting the requirements of the Standard Specifications. Compact using moisture control. The Contractor has the option to use Floodable Backfill. No additional compensation will be provided if the Contractor elects to use Floodable Backfill in lieu of suitable soil.
- 2 Prior to flooding, place a cohesive soil plug to the height of the floodable backfill at the inlet, outlet and sides of the culvert.
- 3 Excavated material meeting the requirements of the Standard Specifications. Compact using moisture control. If the Floodable Backfill option in note 1 is used instead, extend the cohesive soil plug to the top of subgrade.
- Quantity calculations are based upon a 1:1 slope and minimum trench dimension. Actual slope of trench may vary based upon Contractor's operations.
- Flace at flowline elevation of culvert starting at parapet for inlet and outletting at end of outlet headwall wings. Cover with a minimum of 4 inches of Porous Backfill.

Possible Contract Items: Flooded Backfill Excavation, Class 20 Compaction with Moisture Control

Possible Tabulations: 103-6

104-4



Denotes pay limits for flooded backfill